Admin Panel Dashboard

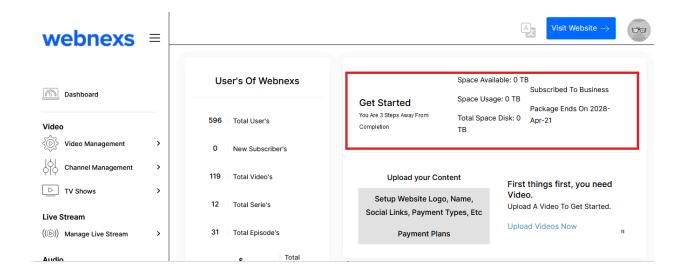
After logging in as an admin, you will be able to access the admin panel and navigate to the admin dashboard.

webnexs	≡				Nisit Website → Image: Comparison of the second seco
Dashboard		User's Of Webnexs	Get Started	Space Available: Space Usage: 0	Subscribed To Business
Video		596 Total User's	You Are 3 Steps Away From Completion	Total Space Disk TB	Package Ends On 2028- : 0 Apr-21
🛞 Video Management	>	0 New Subscriber's			
Channel Management	>	119 Total Video's	Upload your Cor	ntent	irst things first, you need
Live Stream	>	12 Total Serie's	Setup Website Logo Social Links, Payment	o, Name, V	/ideo. Ipload A Video To Get Started.
((©)) Manage Live Stream	>	31 Total Episode's	Payment Plar	ls	Ipload Videos Now
Audio		\$ Total Revenue			
Hadio Management	>	3921525.5403519			
Artist Management	>	\$ 7232 Total Monthly Revenue			,

User's of your platform

Dashboard		User's Of Webnexs	Get Started You Are 3 Steps Away From	Space Availa Space Usag	Subscribed To Business e: 0 TB Package Ends On 2028-
Video		596 Total User's	Completion	Total Space TB	Disk: 0 Apr-21
Video Management	>	0 New Subscriber's			
Channel Management	>	119 Total Video's	Upload your Co	ntent	First things first, you need
Live Stream	>	12 Total Serie's	Setup Website Log Social Links, Payment	igo, Name,	Video. Upload A Video To Get Started.
((ⓒ)) Manage Live Stream	>	31 Total Episode's	Payment Pla	ns	Upload Videos Now
Audio	>	\$ Total Revenue 3921525.5403519			
Artist Management	>	\$ 7232 Total Monthly Revenue			

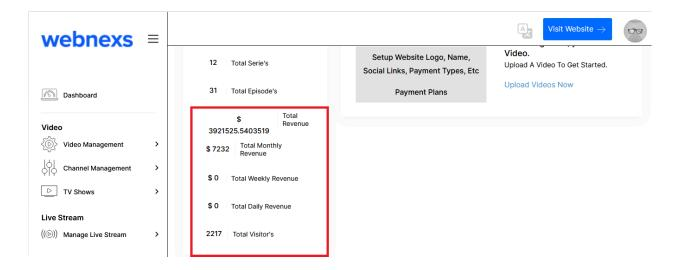
- In this section, you can access comprehensive statistics about your platform. You'll find the total number of users, the number of new subscribers, and the total number of videos uploaded.
- Additionally, it displays the total number of series and the number of episodes uploaded to the platform. This information provides a complete overview of your platform's activity and growth.



Platform's storage and Subscription

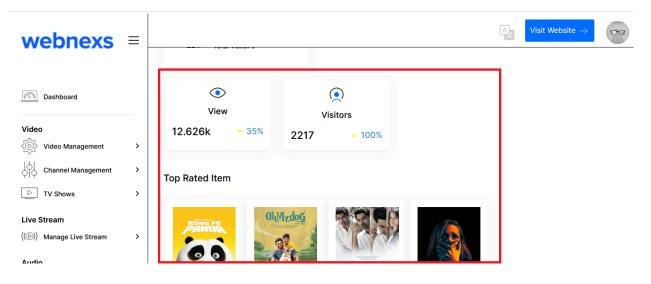
- In this section, you will find detailed information about your platform's storage and subscription status. It displays the total disk space allocated for your platform, the remaining storage space available, and the total space usage.
- Additionally, this section provides information about your subscription period, including the package end date. This allows you to monitor storage usage and keep track of your subscription timeline effectively.

Revenue



- This section provides a detailed breakdown of your platform's financial performance and visitor activity. You can view the total revenue generated from the platform, as well as the revenue figures broken down by month, week, and day.
- Additionally, this section displays the total number of visitors who have visited your platform. This information helps you track your earnings and understand user engagement over different time periods.

Insights



- In this section, you can find detailed insights into user activity and content performance on your platform. It displays the total number of visitors who have visited the platform, as well as the total number of views for the videos posted.
- Additionally, this section highlights the top-rated items (videos) on your platform. This information helps you understand user engagement, track the popularity of your content, and identify the most highly-rated videos by your audience.

Categories

webnexs	=			$\fbox{Visit Website} \rightarrow \rain \rain \rain \rain \rain \rain \rain \rain$
		Categories	Top Category	
Dashboard		Thriller + 71 Videos	Thriller + 1848 views	Drama + 3713 views
Video $\langle \widehat{\textcircled{O}} angle > Video Management$	>	Drama + 44 Videos	Action + 1192 views	Fantasy + 2137 views
Channel Management	> >	Action + 27 Videos	Horror + 1086 views	Mystery + 51 views
Live Stream ((⑤)) Manage Live Stream	>	Fantasy + 20 Videos	Romance + 0 views	Animation + 888 views
		Horror		

- In this section, you can view the various categories you have created on your platform. It also highlights the top category, showcasing the most popular or frequently accessed category by your users.
- This information helps you understand how your content is organized and which categories are attracting the most attention from your audience.

Recently viewed

webnexs =	$\textcircled{Visit Website}{\rightarrow}$
Video	Comedy + 0 Videos Other category + 29 Videos
Video Management > Channel Management >	Recently Viewed Items
♥ TV Shows >	Show 10 v entries Search:
Live Stream ((ⓒ)) Manage Live Stream	□ VIDEO ① RATING ♀ ☆ CATEGORY ◆ ♥ □ □ □ ● ● ●
Audio	

- In this section, you can find detailed information about the recently viewed videos on your platform. It displays the rating for each video, the category it belongs to, and the total number of views it has received.
- Additionally, you can see how many users have marked the video as a favorite. This information helps you track the popularity and user engagement of your recent content, providing insights into which videos are resonating most with your audience.

Upload your content

	=	596 Total User's 0 New Subscriber's	Get Started Space Usa You Are 3 Steps Away From Total Space Completion TB	Package Ends On 2028-
Video Video Management Channel Management	> >	119 Total Video's 12 Total Serie's	Upload your Content Setup Website Logo, Name, Social Links, Payment Types, Etc	First things first, you need Video. Upload A Video To Get Started. Upload Videos Now
TV Shows	>	31 Total Episode's \$ Total Revenue 3921525.5403519	Payment Plans	
((⑤)) Manage Live Stream	>	\$7232 Total Monthly Revenue		

- In this section, the "Upload Your Content" tab provides an option to upload videos. By clicking on this tab, you will be redirected to the video upload page, where you can easily upload your videos.
- This feature streamlines the process, allowing you to add new content to your platform quickly and efficiently.

Setup website's Logo

webnexs	=	596 Total User's 0 New Subscriber's	Get Started Space os You Are 3 Steps Away From Total Space Os Completion TB	Package Ends On 2028-
Video		119 Total Video's	Upload your Content	
Correction Video Management	>	12 Total Serie's	Setup Website Logo, Name, Social Links, Payment Types, Etc	Setup Website Logo, Name, Social Links, Payment Types, Etc.
Channel Management	> >	31 Total Episode's	Payment Plans	Go to Storefront Settings
Live Stream	>	\$ Total Revenue 3921525.5403519 \$ 7232 Total Monthly		

- In this section, the "Setup Website Logo, Name, Social Links, Payment Types, etc." tab includes a "Go to Storefront Settings" option. By clicking this option, you will be redirected to the settings page where you can configure various aspects of your website.
- Here, you can upload the logo for your website, set the website name, and add social media links.
- Additionally, you can manage payment types and other essential settings, allowing you to customize and optimize your storefront according to your preferences.

Payment Plan

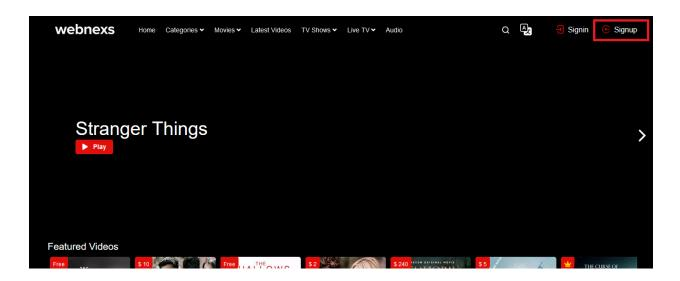
webnexs =	=	596 Total User's	Get Started Space Usage: 0 TB You Are 3 Steps Away From Completion Total Space Disk: 0 TB
Dashboard		0 New Subscriber's	
Video		119 Total Video's	Upload your Content
Channel Management	> >	12 Total Serie's	Setup Website Logo, Name, Setup Subscription Plans Social Links, Payment Types, Etc Add Subscription Plans
TV Shows	>	31 Total Episode's	Payment Plans
Live Stream		\$ Total Revenue 3921525.5403519	
((())) Manage Live Stream	>	\$ 7232 Total Monthly Revenue	

- In this section, the "Payment Plans" tab includes an option to "Add Subscription Plans." By clicking on this option, you will be redirected to a page where you can create and manage subscription plans for your platform. - This feature allows you to define various subscription tiers, set pricing, and specify the benefits associated with each plan. It provides a straightforward way to offer your users different options for subscribing to your content, helping you to tailor your offerings to meet their needs and preferences.

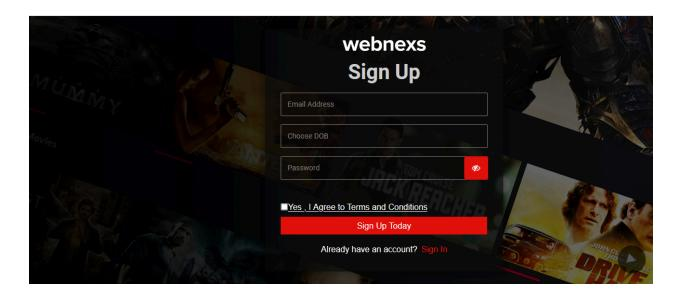
Signin and Signup

Signup

To sign up for the platform, use the "Sign Up" option at the top of the page, as shown in the image below.



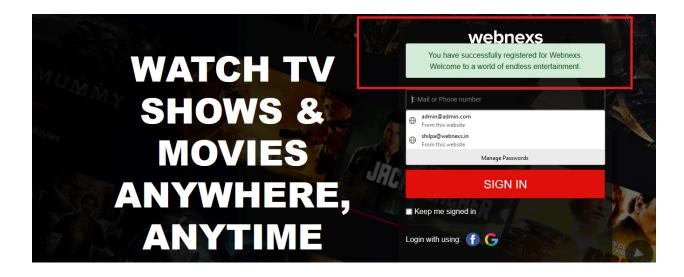
After selecting the sign-up option, you will be redirected to the sign-up page.



We need to fill out the form, which includes fields for email address, date of birth, and password. Additionally, we must agree to the terms and conditions specified on the sign-up page. Once all the details are completed, we can sign up for the platform.

webnexs Sign Up	
shilpa@webnexs.in	
✓Yes , I Agree to Terms and Conditions Sign Up Today	
Already have an account? Sign In	DATE DE

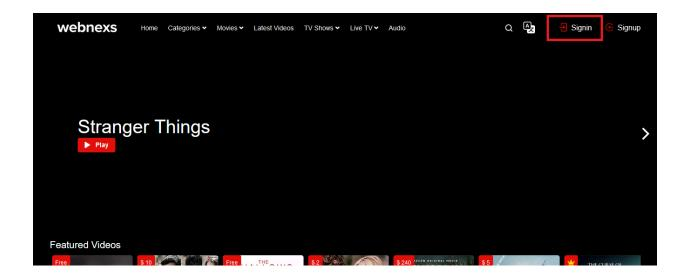
After signing up for the platform, we will receive a confirmation message stating: "You have successfully registered. Welcome to a world of endless entertainment."



After receiving the confirmation message, you can sign in to the platform.

Signin


To signin to the platform, use the "Signin" option at the top of the page, as shown in the image below.



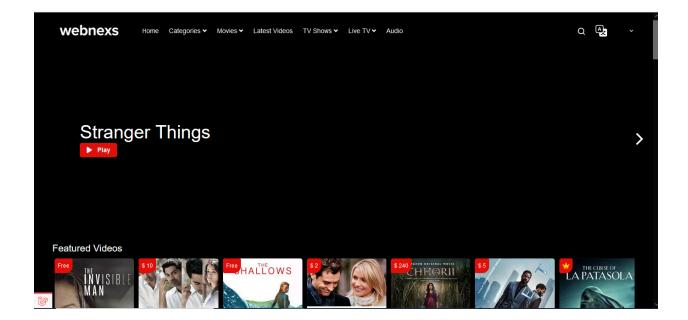
After selecting the sign-in option, you will be redirected to the sign-in page.

WATCH TV	webnexs	
WAIGHIV	E-Mail or Phone number	1.0
SHOWS &	Password	
MOVIES	Forgot your password? SIGN IN	
ANYWHERE, AC	■ Keep me signed in	
ANYTIME	Login with using: ① G Don't have an account? Sign Up here!	A.
	200 Dr	New Alle

You can sign in to the platform using your registered email address and password.



The entered email address will be verified, and if it matches the registered email address and password, you will be redirected to the homepage.



If the entered email address or password is incorrect, you will receive the error message: "These credentials do not match our records." You will not be able to log in to the platform.

